POLK COUNTY FAMILY & COMMUNITY OUTREACH

FALLS CITY

HEALTHCARE ACCESS AND
BARRIERS SURVEY

Funded Through a Grant from
The Willamette Health Council
Salem, Oregon





About Falls City, Oregon



2020 Census Population: 1051

2020 Census Households: 416

Distance to Dallas, Oregon: 9 miles

Distance to Salem, Oregon: 25 miles

Number of Health Care Providers: 0

Rural Small Community – like 101 other Oregon cities that have a population under 1500 people. (42% of all Oregon cities)

Survey Overview

Polk County's Family & Community Outreach Department received a grant to survey Falls City area residents about their health and wellness needs and barriers.

- \$24,500 Willamette Health Council Grant
- Digital and paper survey options
- 24 questions 91 data points
- October 17th-December 17th
- Incentives provided



Project Goals

OUR PROJECT HAD TWO MAIN GOALS:



GOAL 1:

To determine the family and community healthcare utilization and needs/barriers



GOAL 2:

To identify potential avenues and the necessary resources to meet those needs, including the viability of telemedicine and mobile health options







May/June 2022

Needs/concern discussions begin



September 2022

Willamette Health Council grant funded



September/October 2022

Survey created



October 2022

Survey initiated
Outreach began



December 2022

Survey concluded



January 2023

Incentives delivered



February 2023

Data analyzed and reports compiled

Workgroup Roles

- Project outline
- Budget development
- Research health service models
- Develop survey
- Develop outreach materials

- Conduct outreach
- Initiate survey
- Send/deliver incentives
- Data consolidation
- Compile reports



Brent DeMoe FCO Director



Dave Guile Consultant



Annie Owen Prevention Coordinator



Abby Warren Prévention Supervisor



Service Integration Coordinator



Amber Kramer Anna Burgess OHSU School of Nursing



Arely Nunez
OHSU School of Nursing



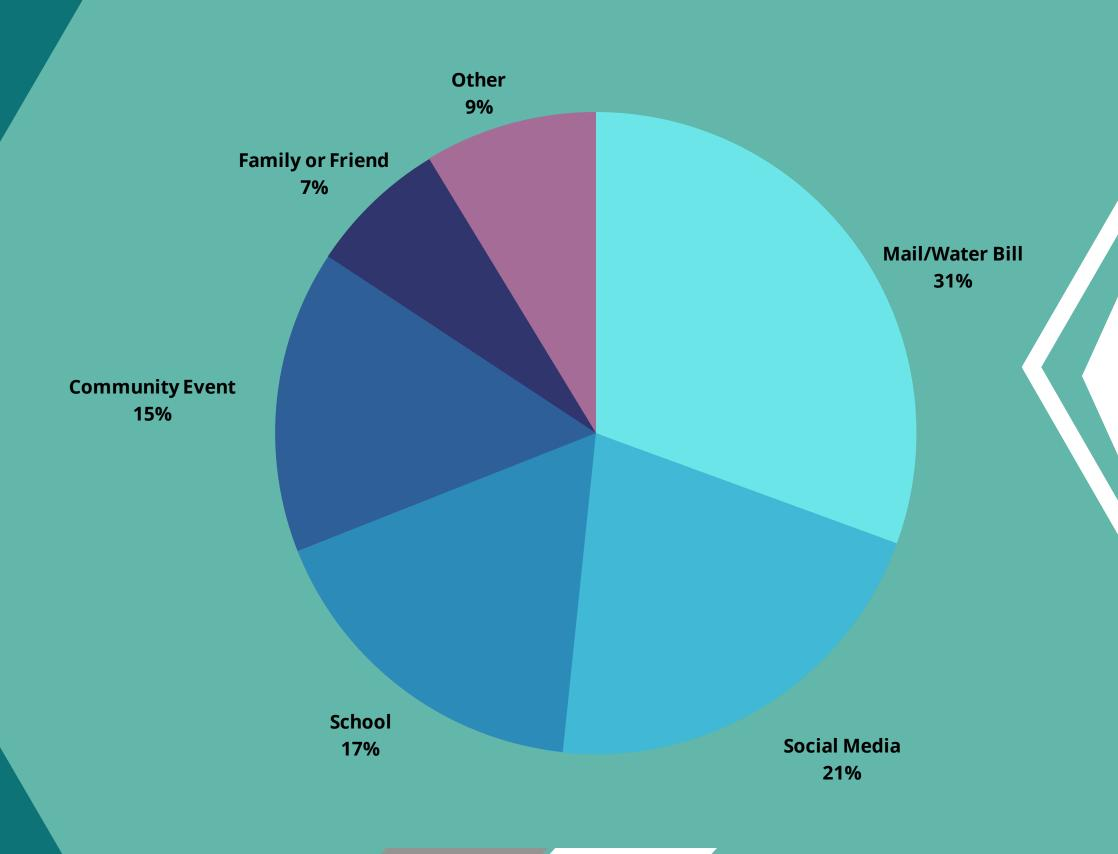
Dana Goodale School Based Mental Health Supervisor



- Table tents at local restaurants
- Post card mailed to all Falls City addresses
- Survey notification in water bill mailer
- Yard signs placed around Falls City
- Presence at Falls City events
- Flyers in paper and digital format sent from school to families
- Posters at general store, post office, and other local businesses



How Respondents Learned About The Survey



Outreach Success

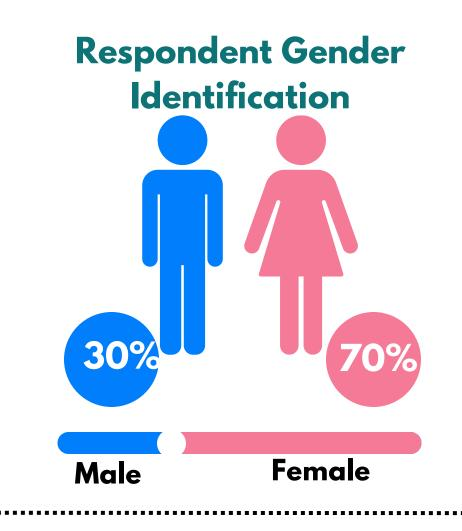


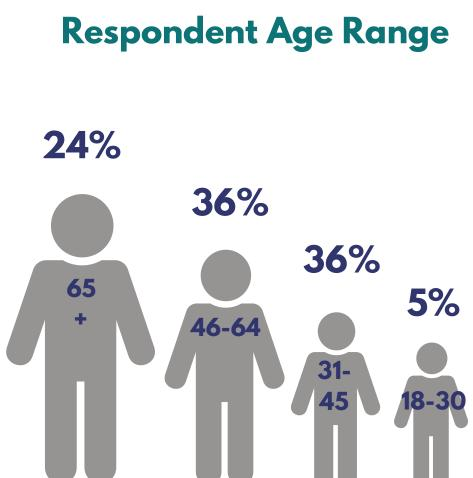
Falls City & Survey Respondent Demographics


Falls City is a largely rural area with no physical healthcare or dental services providers located within the zip code, and no public transportation available.

	Falls City 2020 Census	Survey Respondents With Falls City Address	Total Survey Respondents (4 mile radius beyond FC)
Households	416	182	240
Total Population	1051	591	782
Adults	831	423	554
Children	220	168	228

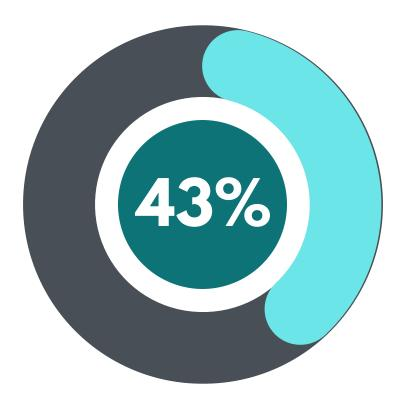
Survey Respondent and Household Characteristics

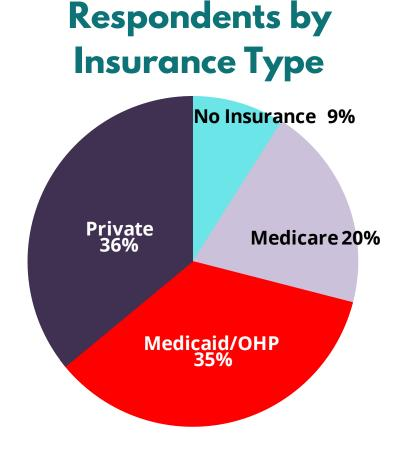


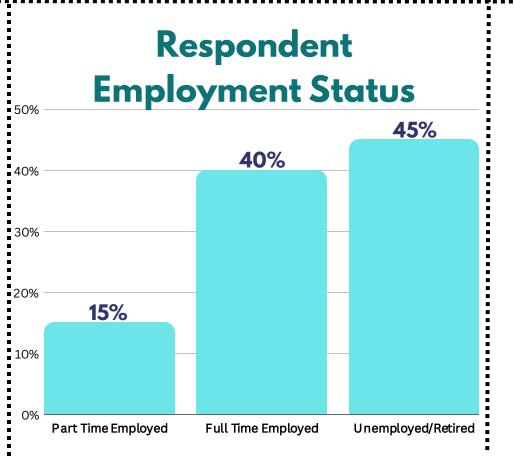















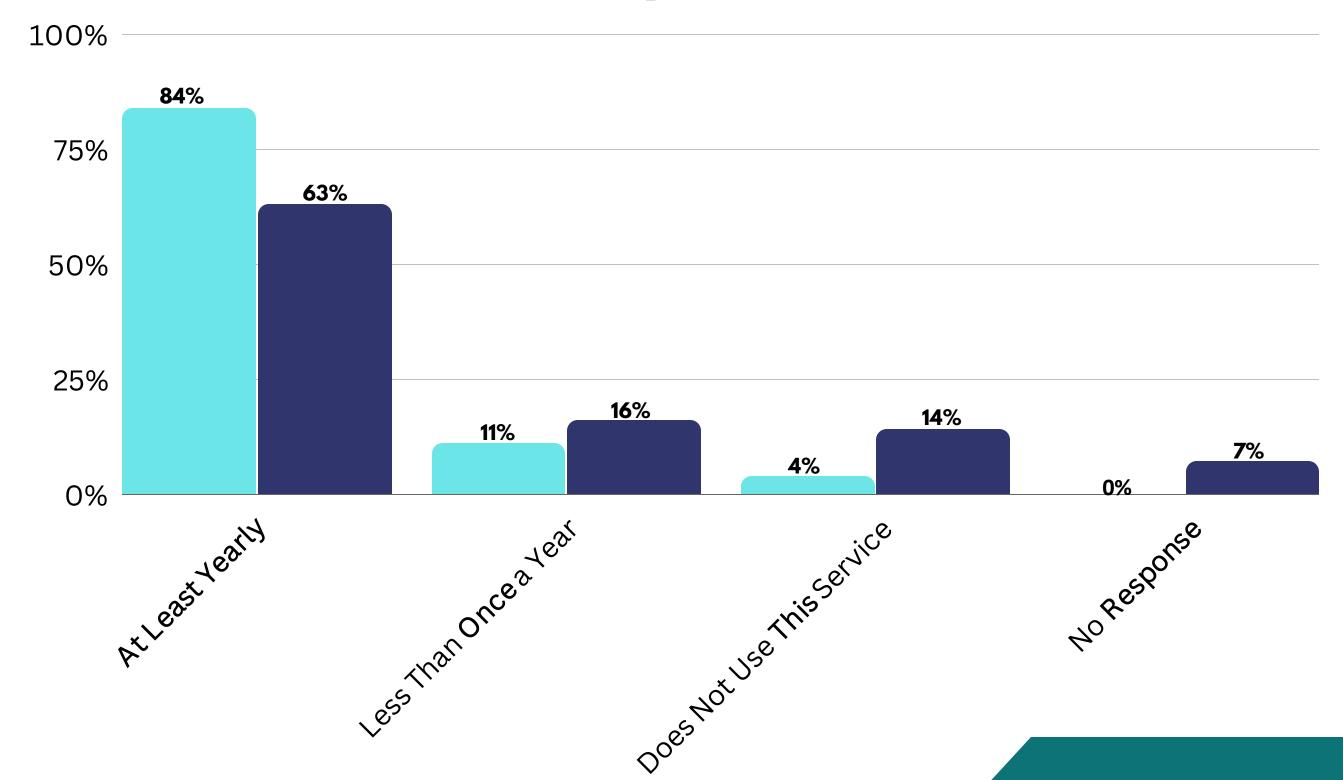




Survey Results

Regularly Visit Doctor and Dentist

All Respondents



Doctor Visits

Dentist Visits

Emergency Room Visits by Insurance

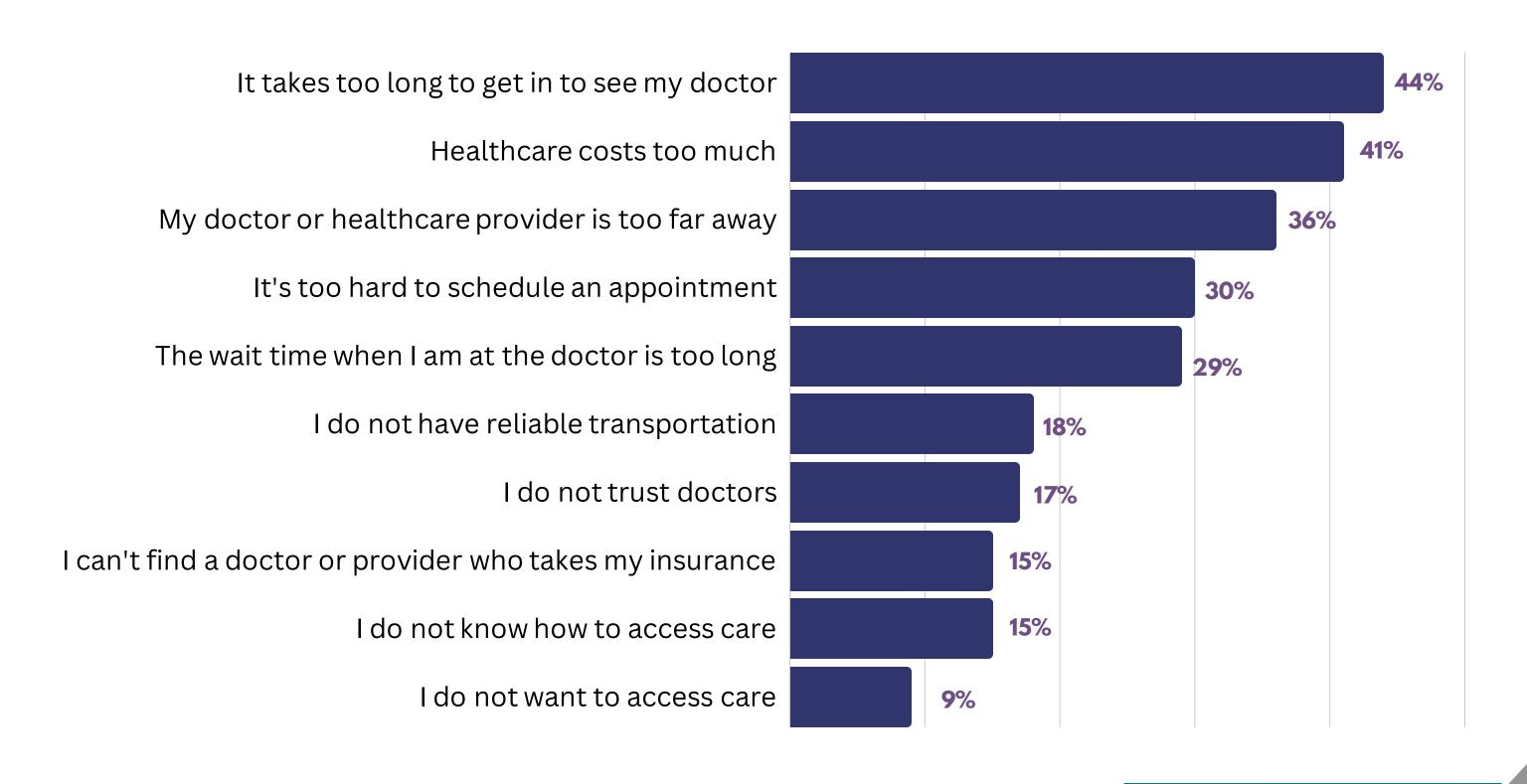
	No Insurance	Medicare	OHP/Medicaid	Private
Monthly or More Often	0%	0%	3%	0%
Every 6 Months	0%	4%	12%	4%
Yearly or Less Often	30%	41%	57%	54%
Do Not Use or No Response	70%	54%	28%	42%

Urgent Care Visits by Insurance

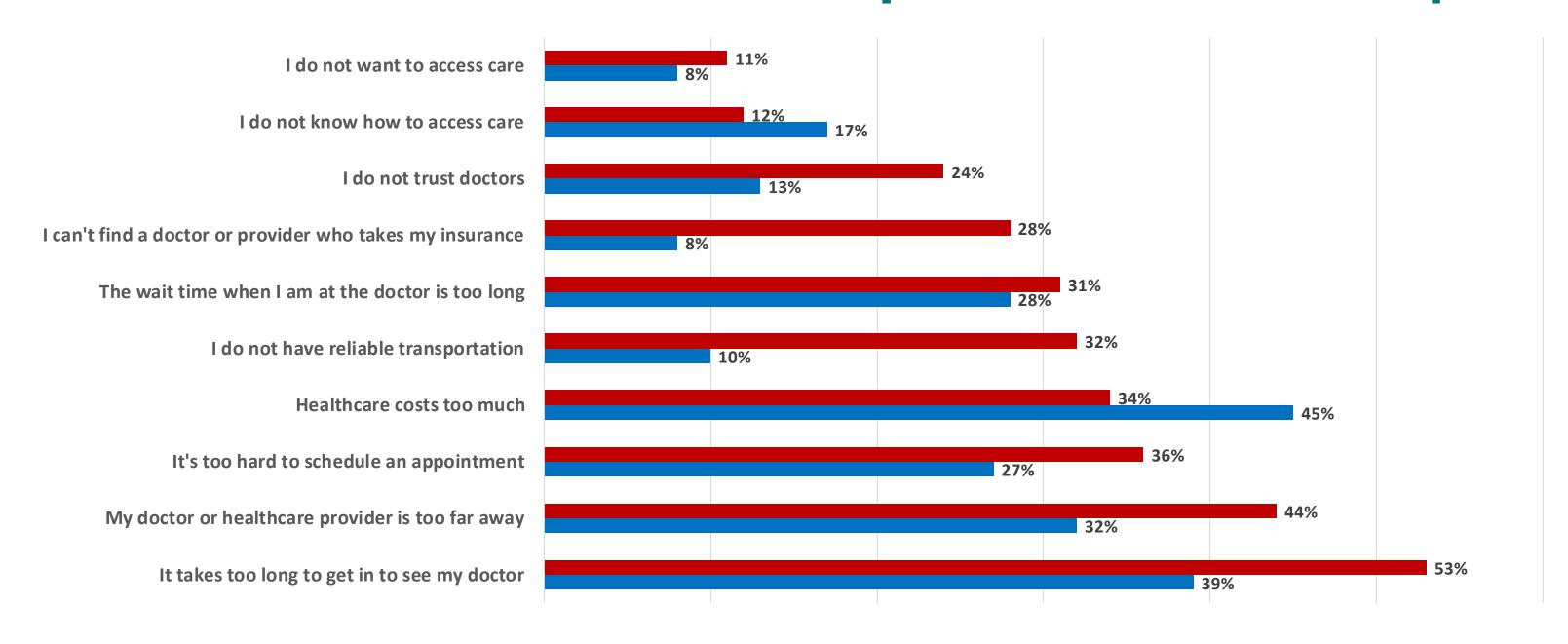
	No Insurance	Medicare	OHP/Medicaid	Private
Monthly or More Often	0%	0%	4%	1%
Every 6 Months	10%	0%	18%	18%
Yearly or Less Often	40%	32%	48%	47%
Do Not Use or No Response	50%	68%	31%	34%

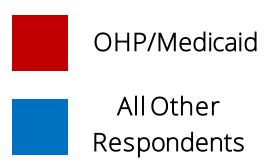
Barriers

45% of all respondents did not seek healthcare in the past year because of 1 or more of the following barriers

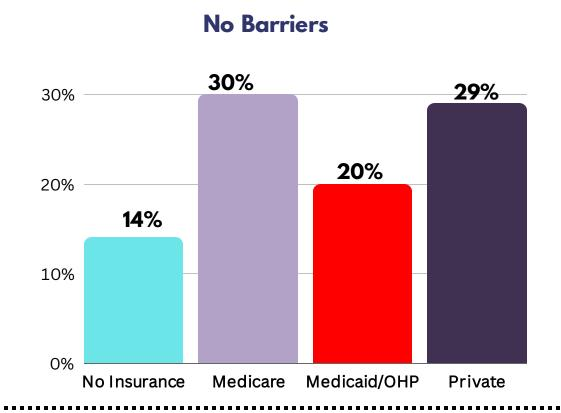


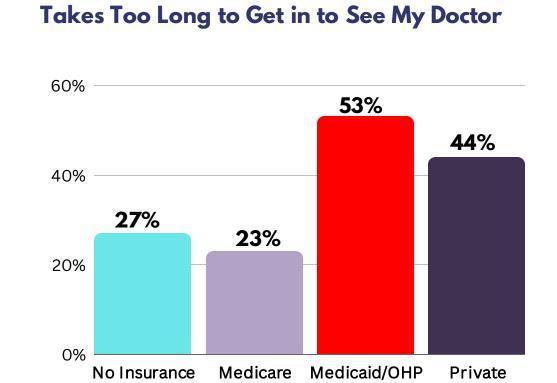
Barriers: OHP/Medicaid Insured Compared To All Other Respondents

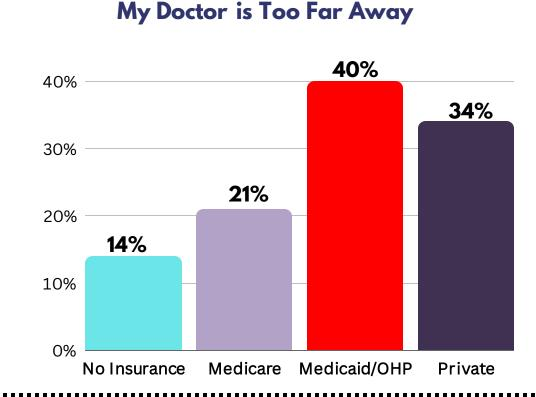




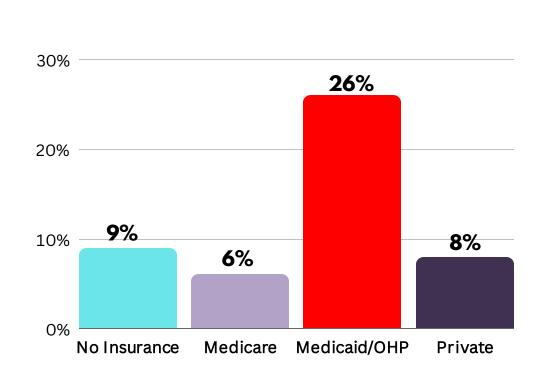
Barriers (by Insurance Type)



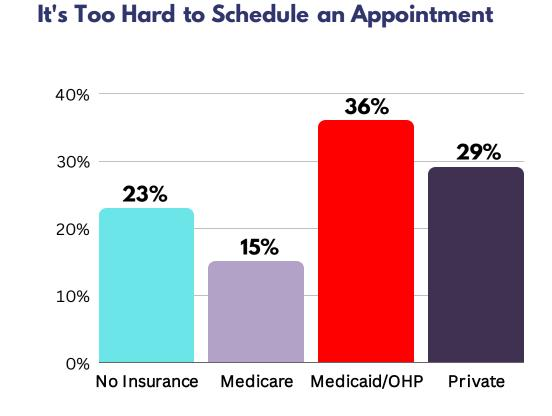


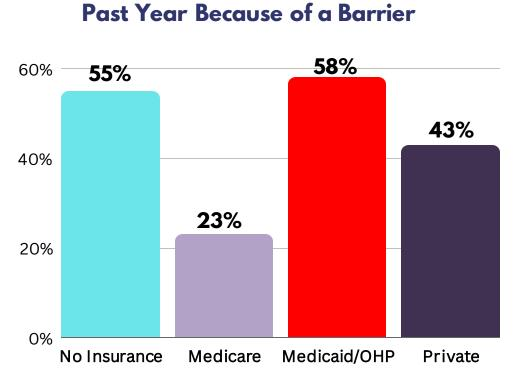


Did Not Seek Care at Least Once in the



I Can't Find a Doctor to Take My Insurance







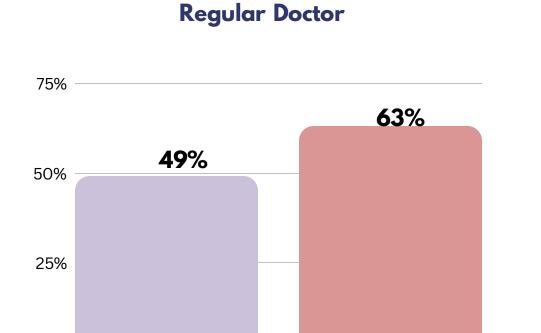


Survey Results



All Respondents:

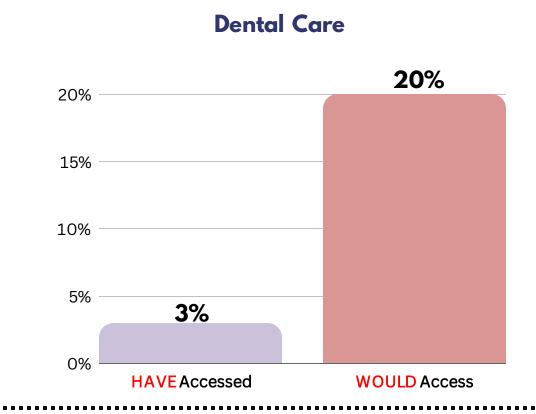
Have Accessed and Would Access Virtual Care

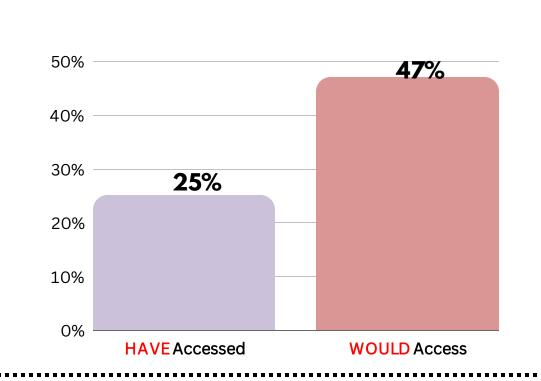


WOULD Access

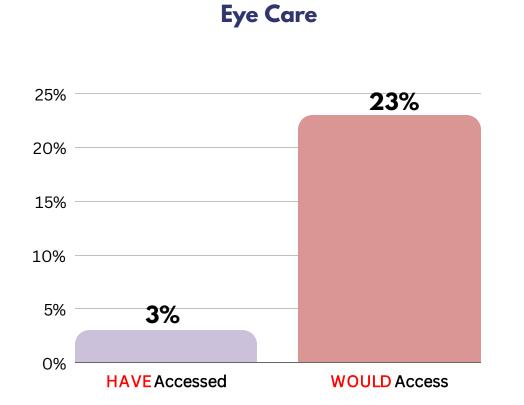
0%

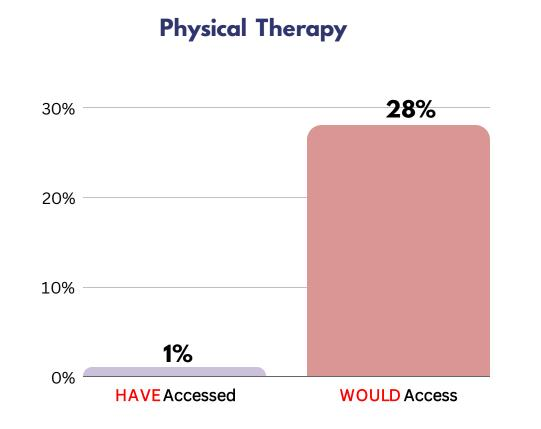
HAVE Accessed

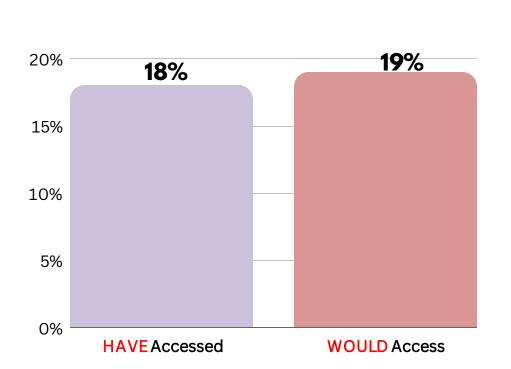




Mental Health Care



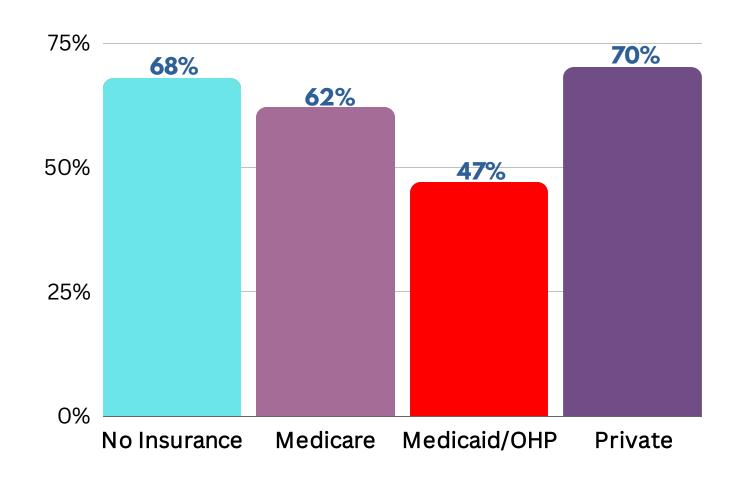




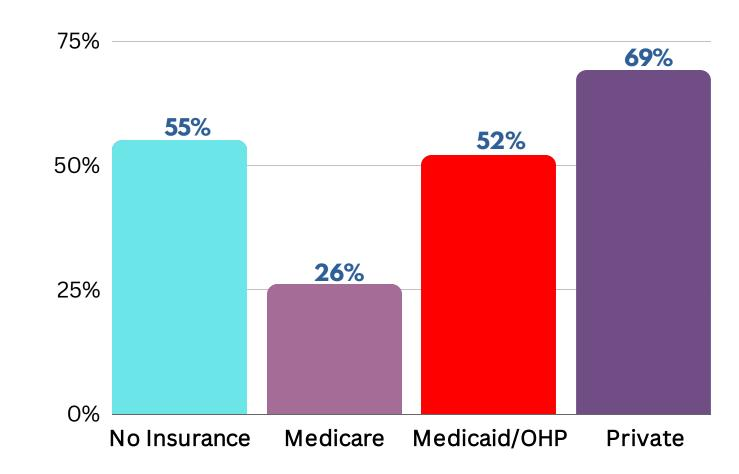
Medical Specialist

Would Access Care Virtually (by Insurance Type)

Regular Doctor



Mental Health/Counselor



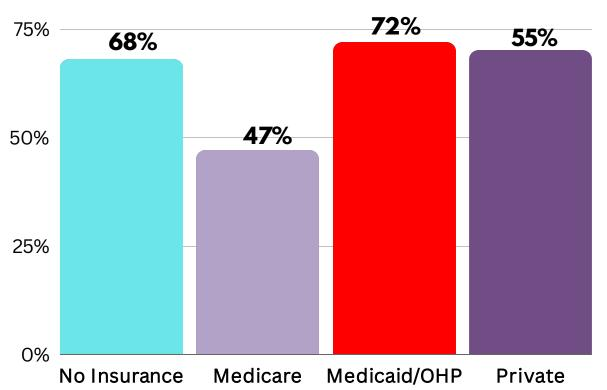


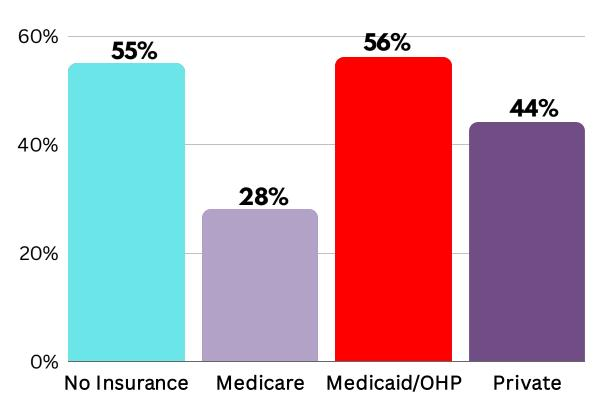


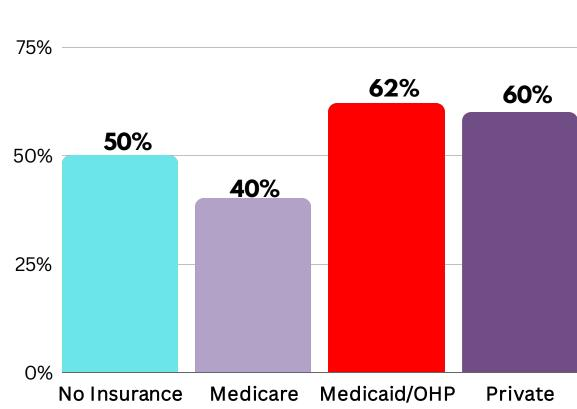


Would Access Mobile Health Care (by Insurance Type)









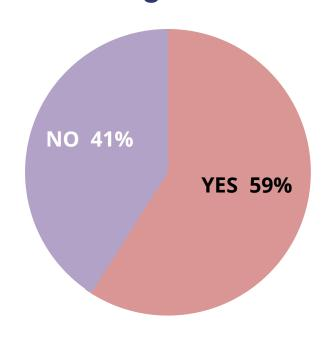






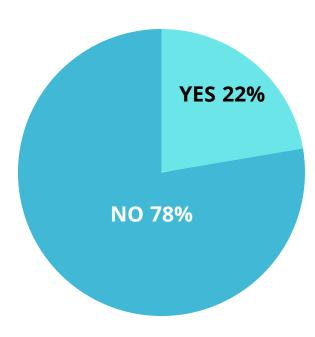
Respondents With Children: Virtual and Mobile Healthcare Access

HAVE Accessed Regular Doctor Virtually

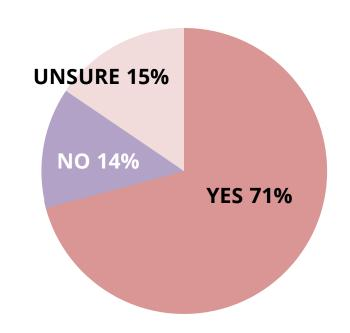






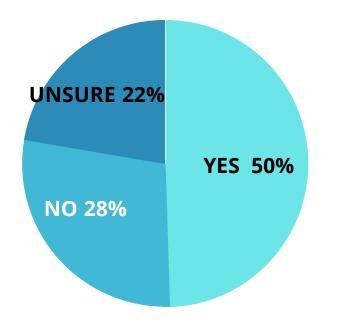


WOULD Access Regular Doctor Mobile Health Services

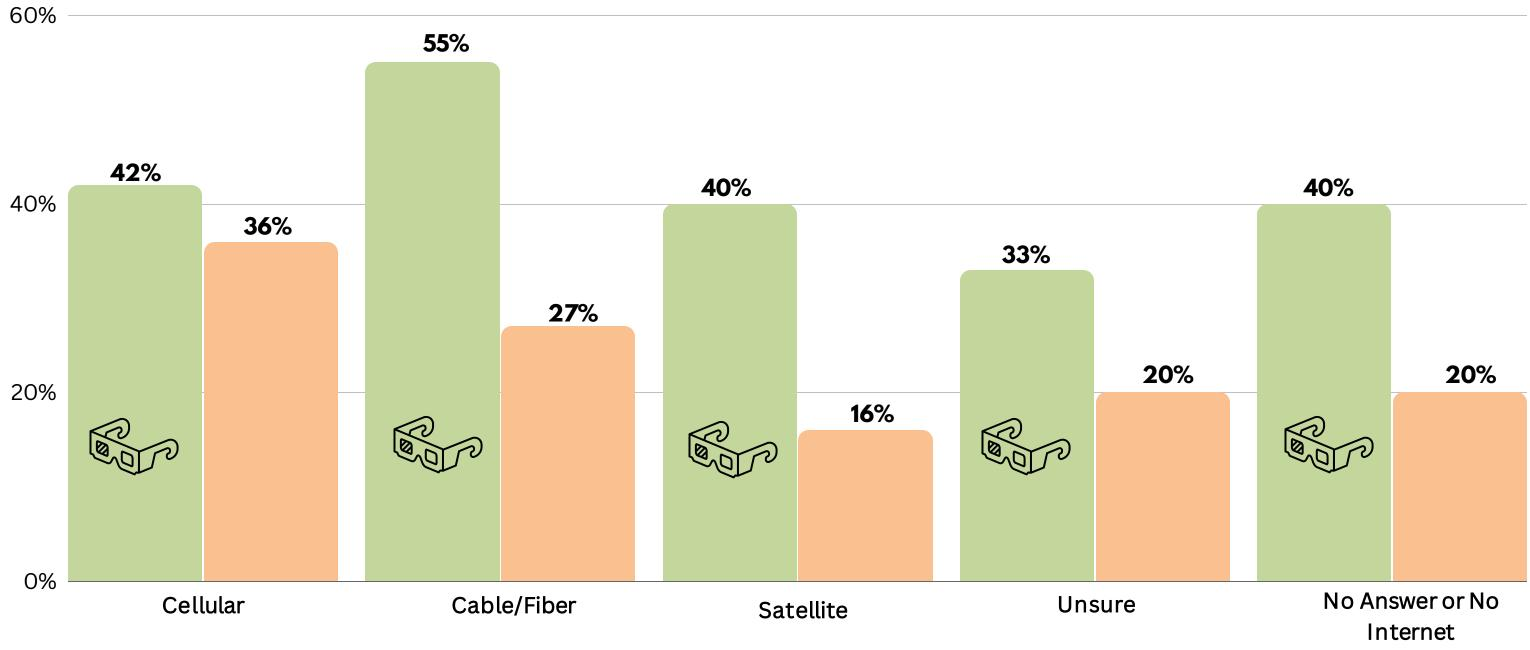




WOULD Access Mental Health Mobile Health Services

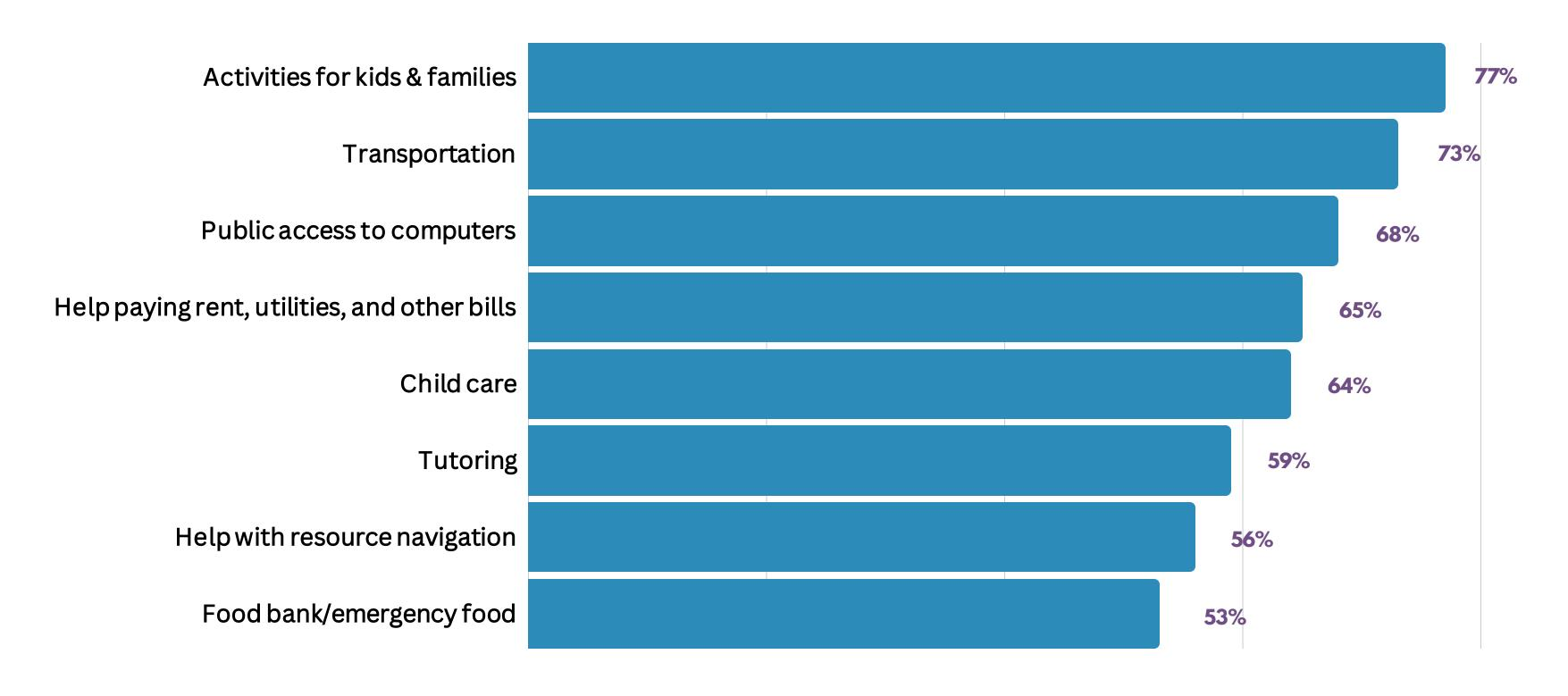


Virtual Visits & No Barriers (by Internet Access Type)





Resource Needs in Falls City Area





Key Findings: DEMOGRAPHICS

- 40% of Falls City households returned a survey representing 782 people
- Almost 90% of households have internet access, but only 65% had high speed
- 8% of respondents identified as uninsured



Key Findings: ACCESS/BARRIERS


- 84% of respondents indicate they see a regular doctor at least yearly
- 63% of respondents indicate they see a dentist at least yearly
- 42% of respondents reported "healthcare costs too much"
- 44% of respondents reported "it takes too long to get in to see my doctor"
- 45% of all respondents and 58% of OHP/Medicaid respondents reported they did not seek care at least once during the past year due to one or more listed barriers



Key Findings: VIRTUAL/MOBILE

- 49% of respondents reported having had a virtual doctor visit and 63% indicated they would consider utilizing virtual healthcare in the future
- 25% of respondents reported accessing mental health or counseling virtually
- 62% of respondents indicated they would utilize mobile healthcare to see a regular doctor
- Respondents with children had a 59% rate of virtual visits with doctors compared to the general survey rate of 49%





Respondents identified a desire to have a collection of outreach, education, and hybrid (mobile and virtual) access options for healthcare services.

To address the access options identified by respondents will require collaboration between healthcare entities, government and community leaders.

Recommendations

- Convene a steering committee for rural health in Falls City
- > Engage the Falls City community through a robust healthcare event in spring of 2023
- Examine the feasibility of establishing a physical healthcare location in Falls City
 This could also serve as a mobile docking station for virtual & in-person care
- Establish and publicize a *Health and Wellness Connections* website listing available health-related resources with links to training modules as well
- ldentify/apply for grants to improve the use of technology for households in rural areas

mplementation



Steering committee in Falls City: Convened April 2023

Willamette Health Council: 4 reps

Salem Health: 2 reps

Pacific Source CCO: 2 reps

Polk County Behavioral Health: 2 reps

Polk County Family & Community Outreach: 2 reps

Polk County Public Health: 2 reps

Polk County Board of County Commissioners:1 rep

Falls City Thrives: 1 rep

Falls City Council: 2 reps

Falls City Citizens: 3-5 reps

Falls City School District: 2 reps

Falls City: City Manager



Falls City community healthcare event contributors: May 2023

Marion & Polk Early Learning Hub MWVCAA/ARCHES Housing

Westcare

Salem Health CHEC

Willamette Health Council

Pacific Source

Capitol Dental Care

Seventh Day Adventist Food Bank

Community Action Head Start & Early HS

Polk County Public Health

K Insurance Group

Thoughts and Gifts

Ella Curan Food Bank

Family Building Blocks

Oregon Health Authority

Salem Free Clinics

OHSU Nursing Students


Falls City School District

City of Falls City

Polk County FCO

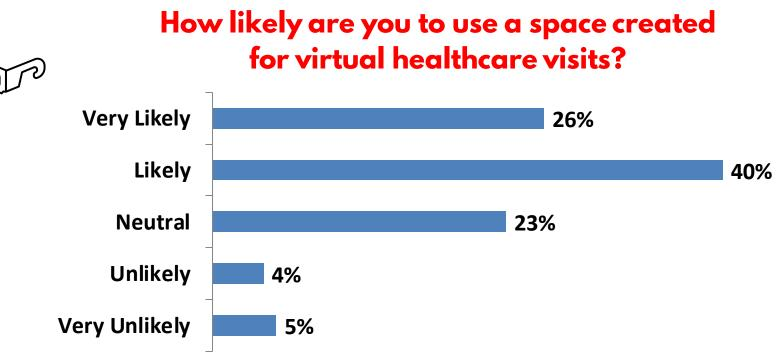
Falls City Mental and Physical Healthcare Event May 2023 200 Attendees



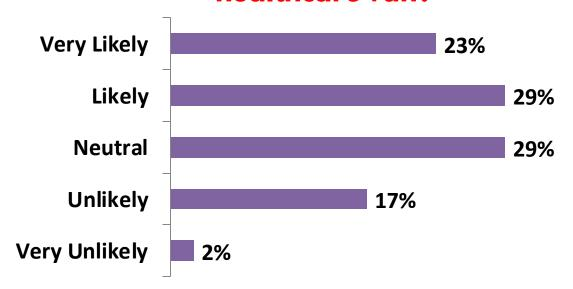


Share Your Voice and Shape the Future Survey

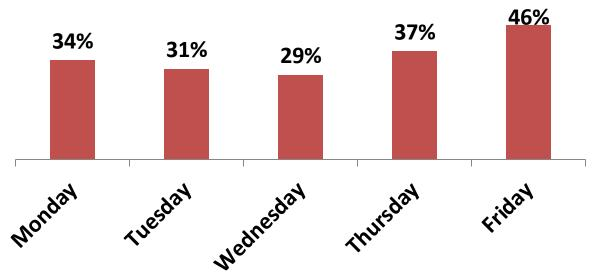




How likely are you to access a mobile healthcare van?



If a mobile healthcare van regularly came to Falls City which 2 days would you prefer?





Establish and publicize a *Health and Wellness Connections* website listing available health-related resources with links to training modules as well

- Inserts with health and wellness information in Falls City monthly water bills
- Willamette Health Council sponsored website for Falls City area (Feb 2024)
- Identify/apply for grants to improve the use of technology for households in rural areas
 - Polk County Internet and broadband access survey completed with finding of adequate connectivity for telehealth through broadband.
 - No current plan for addressing how low-income residents can pay for broadband at home



Examine the feasibility of establishing a physical healthcare location in Falls City

The Future of HealthCare and Services in Falls City

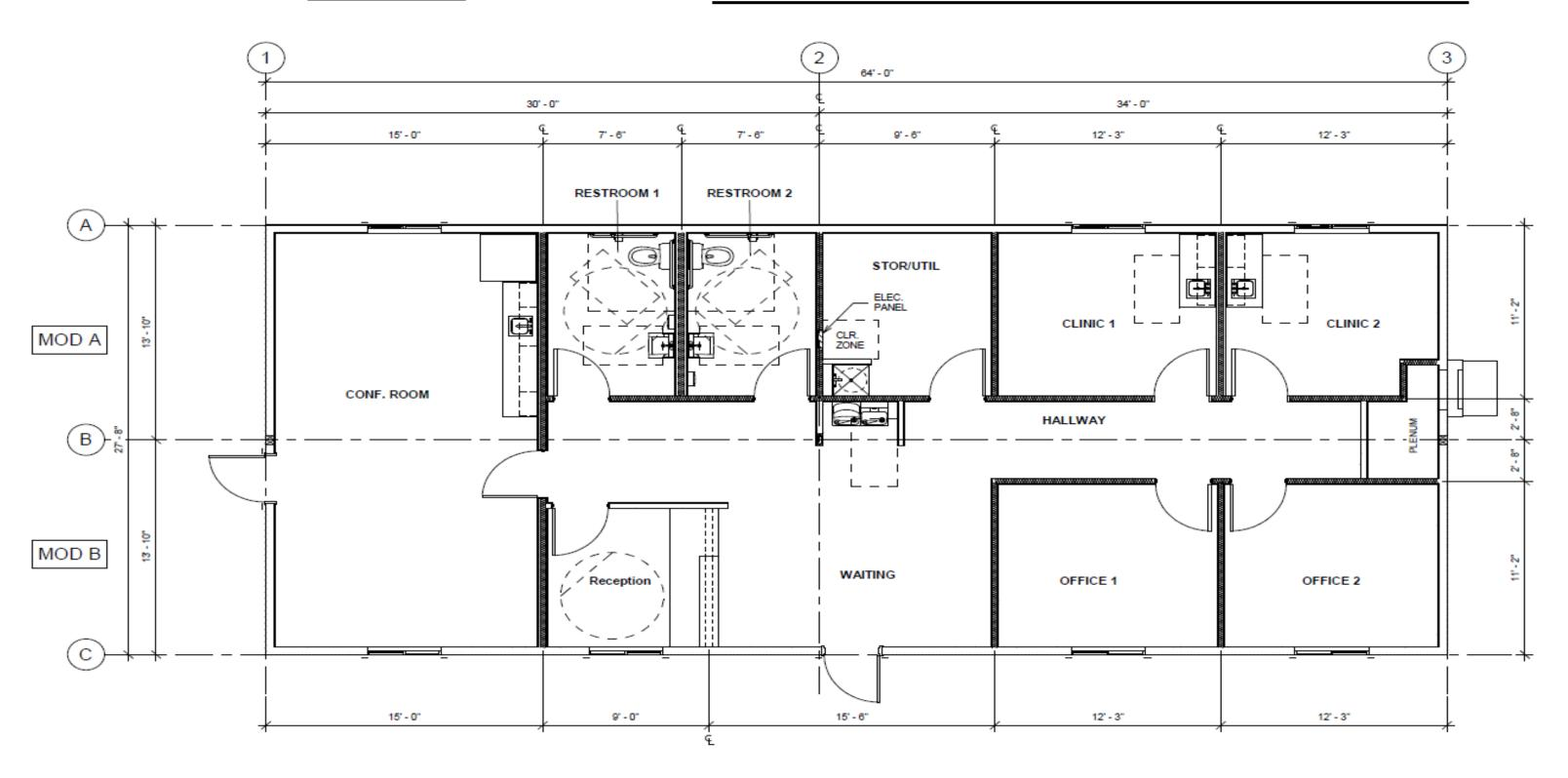
Healthcare Access Center

- Falls City donated building lot
- Willamette Health Council paying for site improvements (utilities, etc.)
- Willamette Health Council funding a modular structure with outside mobile docking station and inside spaces for healthcare and related services including virtual appointments access
- Staffing from a variety of partners

Projected Staffing Resources

- Medical services, public health and immunizations
- Behavioral health
- Dental referral and mobile docking
- Resource navigator
- OHSU nursing students
- Veterans services
- Food distribution
- DHS self sufficiency
- Addiction services
- Laundry and showers
- Community use classes

Healthcare Access Center Floor Plan





Access Full Report: www.co.polk.or.us/fco

Questions: demoe.brent@co.polk.or.us