

Leica EM AFS2

Automatic Freeze Substitution System

Leica EM FSP

Freeze Substitution Processor



Leica EM AFS2

Freeze Substitution has never been easier...

Freeze Substitution (FS) of specimens in methanol, acetone or any other FS media at low temperatures is THE follow-on procedure to high pressure freezing and other cryo fixation methods.

Progressive Lowering of Temperature (PLT) allows substitution and resin infiltration of chemically fixed specimens.

Finally, the sample is polymerized under UV light in the EM AFS2 and can be cut and immuno labelled.



FS chamber with new cryotube insert



LED UV lamp

The Leica EM AFS2 provides all the features for ...

Perfect results:

- Reproducible
- Excellent specimen visibility with
 - Internal LED illumination
 - Stereomicroscope (optional)
- -140 °C to +70°C working range
- "Deep Freeze" allows sample transfer at temperatures below -140 °C
- Transfer function "TF" excludes humidity and oxygen
- Fast UV polymerization with LED UV lamp

Flexibility


- Any choice of substitution system, e.g.
 - Substitution Capsule and Flat Embedding System
 - New Microtube Embedding System EM AFS2
 - Sapphire Disk FS System
- Trolley for mobility

Ease of use

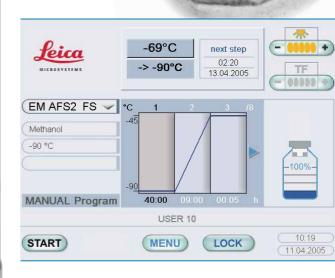
- Intuitive programming
 - 10 users
 - 99 programs each
 - 99 program steps each, 0 to 99 hrs 59 mins
 - graphic display of substitution protocol
 menu prompts
- Mouse controlled color screen
- Memory stick to transfer programs
- Log file download on memory stick

Safety and convenience

- Operator safety due to fume exhaust system
- 35 | Dewar
- LN₂ filling from outside specimen chamber
- LN₂ consumption enough for 5 day protocols
- Stainless steel working platform



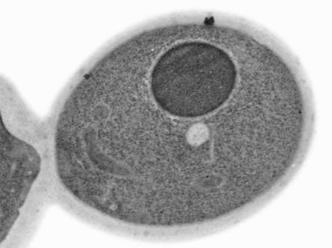
One System – Many Solutions



LEICH EM AP

Leica EM FSP

The Leica EM FSP ("Freeze Substitution Processor") is an automatic reagent handling system. Mounted on the Leica EM AFS2, it dispenses reagents for both FS and PLT. It automatically dilutes FS media and resins from 100% reagent containers. An integrated LED UV lamp allows immediate polymerization of the samples.



LEICA EM FSP

Automatic process

- One step preparation
- Reduced workload
- Increases reproducibility

Perfect results

 Efficient UV polymerization with built-in LED UV lamp

Flexibility

- FS and PLT
- Choice between Flat Embedding or Flow Through Ring System

Ease of use

- Graphic display of substitution protocol
- "Check" function guides operator for filling reagents
- Log file download on memory stick

Safety and convenience

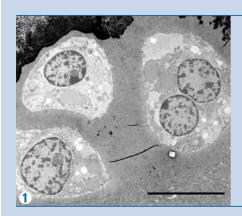
- Minimizes operator contact with toxic media
- Reduces risk of specimen loss



FS chamber with FSP accessories

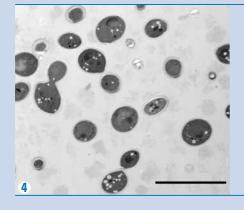



Leica EM AFS2 and EM FSP

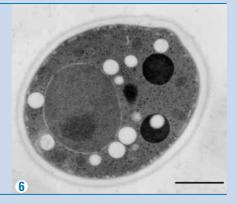


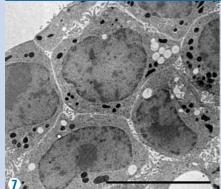












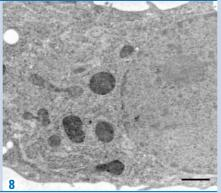
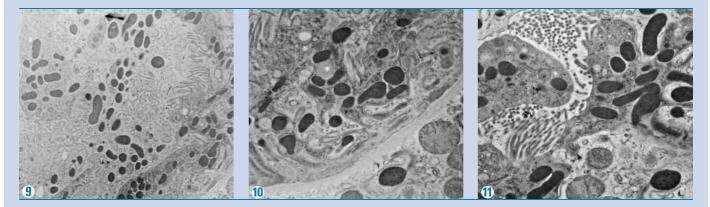


Image 1–3: Mouse, cartilage Image 4–6: Yeast (S. cerevisiae) Image 7–8: Liver HEPG2 cells

Courtesy of E.G. van Donselaar, B.M. Humbel, Utrecht University, The Netherlands; J.W. Slot, University Medical Center Utrecht, The Netherlands

Image 9–11: Rat, kidney

Courtesy of L. Edelmann, University Homburg, Germany



Leica Microsystems – the brand for outstanding products

Leica Microsystems' mission is to be the world's first-choice provider of innovative solutions to our customers' needs for vision, measurement, lithography and analysis of microstructures.

Leica, the leading brand for microscopes and scientific instruments, developed from five brand names, all with a long tradition: Wild, Leitz, Reichert, Jung and Cambridge Instruments. Yet Leica symbolizes innovation as well as tradition.

Leica Microsystems – an international company with a strong network of customer services

Australia:	Gladesville	Tel. +61 2 9879 9700	Fax +61 2 9817 8358
Austria:	Vienna	Tel. +43 1 486 80 50 0	Fax +43 1 486 80 50 30
Canada:	Richmond Hill/Ontario	Tel. +1 905 762 2000	Fax +1 905 762 8937
Denmark:	Herlev	Tel. +45 4454 0101	Fax +45 4454 0111
France:	Rueil-Malmaison	Tel. +33 1 473 285 85	Fax +33 1 473 285 86
Germany:	Bensheim	Tel. +49 6251 136 0	Fax +49 6251 136 155
Italy:	Milan	Tel. +39 0257 486.1	Fax +39 0257 40 3273
Japan:	Tokyo	Tel. + 81 3 5421 2800	Fax +81 3 5421 2896
Korea:	Seoul	Tel. +82 2 514 65 43	Fax +82 2 514 65 48
Netherlands:	Rijswijk	Tel. +31 70 4132 100	Fax +31 70 4132 109
People's Rep. of China:	Hong Kong	Tel. +852 2564 6699	Fax +852 2564 4163
Portugal:	Lisbon	Tel. +351 21 388 9112	Fax +351 21 385 4668
Singapore		Tel. +65 6779 7823	Fax +65 6773 0628
Spain:	Barcelona	Tel. +34 93 494 95 30	Fax +34 93 494 95 32
Sweden:	Sollentuna	Tel. +46 8 625 45 45	Fax +46 8 625 45 10
Switzerland:	Glattbrugg	Tel. +41 1 809 34 34	Fax +41 1 809 34 44
United Kingdom:	Milton Keynes	Tel. +44 1908 246 246	Fax +44 1908 609 992
USA:	Bannockburn/Illinois	Tel. +1 847 405 0123	Fax +1 847 405 0164

and representatives of Leica Microsystems in more than 100 countries.

The companies of the Leica Microsystems Group operate internationally in four business segments, where we rank with the market leaders.

• Microscopy Systems

Our expertise in microscopy is the basis for all our solutions for visualization, measurement and analysis of microstructures in life sciences and industry. With confocal laser technology and image analysis systems, we provide threedimensional viewing facilities and offer new solutions for cytogenetics, pathology and materials sciences.

• Specimen Preparation

We provide comprehensive systems and services for clinical histo- and cytopathology applications, biomedical research and industrial quality assurance. Our product range includes instruments, systems and consumables for tissue infiltration and embedding, microtomes and cryostats as well as automated stainers and coverslippers. Copyright [©] Leica Mikrosysteme GmbH • Vienna Austria • LEICA and the Leica Logo are registered trademarks of Leica IR GmbH. Leica EM AFSZ_EM FSP - E - 6/05 Order No 204002, Printed on chlorine-free bleached paper. Printed in Germany.

Medical Equipment

Innovative technologies in our surgical microscopes offer new therapeutic approaches in microsurgery.

• Semiconductor Equipment

Our automated, leading-edge measurement and inspection systems and our E-beam lithography systems make us the first choice supplier for semiconductor manufacturers all over the world.



Leica Mikrosysteme GmbH Hernalser Hauptstrasse 219 A-1170 Vienna Austria Tel. +43 1 48899 Fax +43 1 48899-350

